



Accutech FL10

Wireless Float Level Field Unit



Product at a glance -

The Accutech™ FL10¹ wireless float level field unit interfaces with the Electrolab™ Model 2100 digital level sensors, providing single or dual fluid level and temperature data across a wireless connection to an Accutech base radio. The FL10 head unit and Model 2100 level sensors are offered as separate products and shipped independently to the end user, where they are then connected together.

The Electrolab level sensors utilize proven technology in a variety of liquids including crude oil, condensate, diesel, gasoline, kerosene and water. The product's accuracy and resolution make it the ideal choice for custody transfer measurement, production monitoring/leak detection, inventory control, remote read out of level in H₂S environment, Hi/Lo notifications and controls, and many other applications. Level sensors are available in rigid stainless steel and fiberglass variants as well as flexible polyethylene.



Accutech field units automatically report field data to a centralized Accutech base radio over distances of up to 3000 ft. (~1000 m). Each field unit is selfcontained, featuring an integrated 900 MHz or 2.4 GHz (license-free band), frequency-hopping, spreadspectrum transceiver and antenna, and long-lasting battery that offers 5+ years of maintenance-free service (up to 10 years depending on data rates and battery options). Accutech networks are highly scalable with the possibility of 100 field units per base radio and 256 base radios per installation. Accutech field units are housed within a weatherresistant NEMA 4X enclosure with options for a remote sensor and remote antenna on select models. Field units are available in a wide range of certifications.

Accutech FL10

Wireless Float Level Field Unit

Specifications - Accutech FL10

General

Sensor Type	Float Level
Location	Field Unit
Frequency Range	900 MHz and 2.4 GHz license-free bands

Functional

Digital Level Sensor (sold separately)		
Model	Electrolab Model 2100 (low-power) sensors in both rigid and flexible formats. Support for legacy Electrolab Model 1000 installations (requires the 4 D-cell battery option and NEMA4X enclosure).	
Accuracy	Available in 1/8 in., 1/4 in. and 1/2 in. resolutions	
Switch Type	Magnetically-activated glass reed	
Float Type	Magnetically-impregnated Nitrophyl rubber	
Sampling Rates From Sensor	10 secs., 15 secs., 20 secs., 30 secs., 60 secs., 120 secs., 300 secs., 600 secs., 1800 secs., 3600 secs.	
Frame	316 L stainless steel, fiberglass and polyethelene formats with 1.29.1 m (430 ft.) lengths	
Temperature Sensor	Built-in, located 0.3 m (12 in.) above bottom of sensor, reports in degrees F	
Operating Ambient Environment	 -40+85 °C (-40+185 °F) electronics -40+85 °C (-40+185 °F) display (below -20 °C LCD visibility is reduced) Humidity: 095%, non-condensing 	
Materials of Construction	Fittings: 316 L Stainless Steel Epoxy-coated Aluminum enclosure	
Power	 Self-contained power with integrated battery 1: D-cell 2: D-cells 4: D-cells, mandatory for Model 1000 level sensor Lithium battery(ies) offer battery life up to ten years of service, depending on data rates and battery options. 	
Default Condition	 Condition activated upon non-response of sensor or error reported by sensor Configurable behaviour on default condition includes reporting of max. value, zero or last good value 	
Data Post-Processing (when enabled)	 Level data only Smart smoothing User-configurable 22-point linearisation curve of level for non-linear (asymmetrical) reservoirs Configurable "rate of change" threshold, when exceeded, causes radio to immediatley report data to base radio 	
Certifications	North America HAZLOC: • cCSAus • Intrinsically Safe: Exia IIA; AEx ia IIA • Class I, Div. 1, Groups A, B, C & D, T4 • Class I, Div. 2, Groups A, B, C & D, T4 [Provides Intrinsically-Safe Output with Entity Parameters for Connection to Certified Devices: Voc(Uo) = 9.6 V, Isc (Io) = 87 mA, Ca (Co) = 100 uF, La (Lo) = 84 mH] EMC & Radio:	
	• North America : FCC, IC	

Accutech FL10 Wireless Float Level Field Unit

Common Accutech Field Unit Specifications

Features

Local Configuration Interface	 Integrated LCD with membrane-switch buttons Display provides pressure reading and error messages, if applicable Configure sampling and RF parameters locally using membrane-switch buttons
Remote Configuration Interface	Accutech Manager, Windows®-based GUI software, providing network-wide monitoring and performance-management features and field unit configuration capabilities
Network Capacity	Max. 100 field units per base radio Max. 256 base radios per network
Self-Diagnostics	 Low battery notification – indicates the need to replace the battery (approximately one month advance notification) Contains software and hardware that continuously monitors operation. Any sensor or device parameter that is out of specification is identified and reported
RF Characteristics	900 MHz: • 902928 MHz Frequency Hopping Spread Spectrum (FHSS), FCC certified ISM license-free band • 915928 MHz (Australia) • Data Rates: 19.2 kbps, and 76.8 kbps • Typical Electrical Transmit Power: 0.4 W maximum
	 2.4 GHz: 24002483.5 MHz license-free band Frequency Hopping Spread Spectrum (FHSS) Radio Data Rates: 50/100 kbps (FSK Modulation) Typical Electrical Transmit Power: +10.6 dBm Typical Receive Sensitivity (0.1 % BER): - 102 dBm @ 50 kbps Typical CW Receiver Blocking Rejection: 64 dB for CW @ +/- 5 MHz, 74 dB for CW @ +/- 30 MHz
Operating Shock and Vibration	Tested per IEC 60068-2-6 (vibration) and IEC 60068-2-27 (shock)
Random Vibration Characteristics	Tested to withstand 6 G, 15 minutes per axis from 9500 Hz
Electromagnetic Compatibility	Operates within specification in fields from 801,000 MHz with field strengths to 30 V/m. Meets IEC 61000-6-2 General Immunity Standard and IEC 6100-6-4 compatibility emissions standard
Output Resolution	24-bit analog-to-digital conversion

Accutech FL10 Wireless Float Level Field Unit

Model Code - Accutech FL10

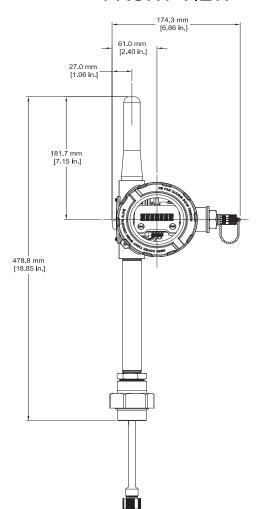
	TBUAFLTJ1N00A represents a typical part number.
Model	Туре
TBUAFL	Wireless Float Level Field Unit
Code	Select: RF Module Type
Т	902928 MHz band (FCC / IC)
D	915928 MHz band (Australia)
F	2.4 GHz band
Code	Select: Certifications
А	Explosion-Proof Protection – Div 1 CSA - see certification details on previous page
J	Intrinsically-Safe Protection – Div 1 CSA - see certification details on previous page
Code	Select: Housing & Battery Pack
1	NEMA 4X Housing with 1 D-cell
2	NEMA 4X Aluminum Housing with 2 D-cells (not available for ATEX/IECex)
4	NEMA 4X Aluminum Housing with 4 D-cells (not available for ATEX/IECex)
Code	Select: Future Option
N	None
Code	Select: Antenna
00	Integral Antenna (2.4 GHz unit comes default with integral antenna and external antenna connector)
04	External Antenna connector (900 MHz only, antenna and cables purchased separately)
Code	Select: Level Sensor Type
А	Interface to Electrolab Model 2100 Digital Level Sensor (Purchased separately) - Meets Safety Code J

Accutech FL10

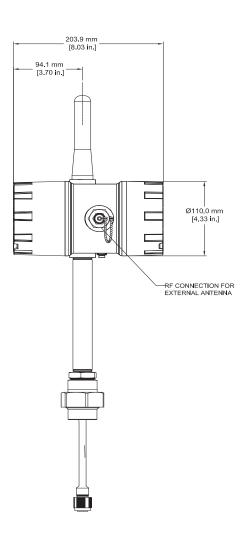
Wireless Float Level Field Unit


Dimensions - Accutech FL10

FRONT VIEW



SIDE VIEW





email: sales@dp-flow.co.uk sales +44(0)1608 <u>544222</u> Life Is On Schneider